

T(P)GS-L6424XFTR

24 10/100/1000T + 2 10G Copper + 2 10G Fiber Q-ODC OM3 (w/8/16 PoE at/af) EN50155 OS3 Managed Ethernet Switch; **WVI** input





























OVERVIEW

Lantech T(P)GS-L6424XFTR is a high performance OS3 full Gigabit Ethernet switch with 24 10/100/1000T + 2 1G/2.5G/5G/10G copper + 2 1G/10G SR/LR Fiber Q-ODC OM3. PoE model has 8/16 PoE 802.3af/at ports which provides advanced security function for network aggregation deployment.

Up to 8/16 PoE at/af ports w/advanced PoE management and PoE galvanic isolation

Compliant with 802.3af/at standard, the PoE model is able to feed each PoE port up to 30 Watt at each PoE port for various IP PD devices. It supports advanced PoE management including PoE detection and scheduling. PoE detection can detect if the connected PD hangs then restart the PD; PoE scheduling is to allow pre-set power feeding schedule upon routine time table. Each PoE ports can be Enabled/disabled, get the voltage, current, Watt, and temperature info displayed on WebUI.

PoE galvanic isolation up to 1.5KVDC to provide power input to PoE Ethernet ports insulation prevents cabling and grounding incidents from damaging the Ethernet switch itself.

Lantech OS3 Platform with complete L2 management and upgradable optional L3 & communication protocols

The switch runs Lantech OS3 platform which is powerful with complete Layer 2 management features and optional upgradable for future expansion, such as Layer 3 Lite, Layer 3, IEC61375-2-5 (ETBN), etc. To learn more about the Lantech OS3 Platform, please refer to Lantech OS3/OS4 Software Datasheet

Enhanced cybersecurity features with IEC 62443-4-1 certification

Lantech OS3 platform is designed with high standard of cybersecurity to prevent the threats from network attack such as DDoS attacks. To ensure the safety and reliability of communication networks, Lantech develops our products under strict international security standard and is certified with IEC 62443-4-1 network security standard. To learn



more about Lantech cybersecurity software solution, please refer to Lantech OS3/OS4 Software Datasheet

Miss-wiring avoidance, node failure protection, Loop protection

The switch also embedded several features for strong and reliable network protection in an easy and intuitive way. When the pre-set ring configuration failed or looped by miss-wiring, the switch being able to alert with the LED indicator and disable ring automatically. Node failure protection ensures the switches in a ring to survive after power breakout is back. The status can be shown in NMS when each switch is back. Loop protection is also available to prevent the generation of broadcast storm when a dumb switch is inserted in a closed loop connection.

User friendly GUI, Auto topology drawing, Enhanced Environmental Monitoring

The user-friendly UI, innovative auto topology drawing and topology demo makes the switch much easier to get hands-on. The complete CLI enables professional engineer to configure setting by command line. It supports enhanced environmental monitoring for actual input voltage, current, ambient temperature and total power load.

Built-in IEC 61375-3-4 ECN (Ethernet Consist Network) to work with IEC61375-2-5 TBN

Lantech OS3 Ethernet switches comply with IEC 61375-3-4 (ECN) standard. The support of Ethernet Consist Network allows interconnection between end devices located in single consist of train and interoperability with IEC61375-2-5 (TBN).

Editable configuration file; USB port for import/export configuration

The configuration file of the switch can be imported and edited with word processor for the following switches to configure with ease. The USB port can import/export the configuration from/to USB dongle and also to upgrade firmware from USB dongle. TFTP/HTTP firmware upgrade is supported.

Event log & message; 2DI + 2DO; Factory default pin

The switch provides 2DI and 2DO. When disconnection of the specific port was detected; DO will activate the signal LED to alarm. DI can integrate the sensors for events and DO will trigger the outside alarm and switch will send alert information to IP network with email and traps. The factory reset pin can restore the setting back to factory default.

Optional smart bypass protection on dual 10G copper ports

The bypass relay is set to bypass the switch to the next one when power is off to prevent network disruption. Lantech bypass caters to remain in bypass mode until the switch is completely booting up when power is back to avoid another network lost. Optional smart bypass (one pair) can be activated when switch encounters power failure. (-BT model)

Dual WVI input with max PoE budget and Inrush current protection

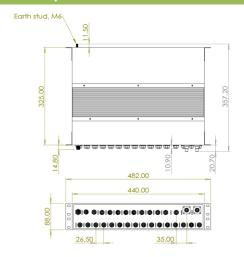
The switch accept 16.8~137.5VDC (WVI model) dual input with galvanic isolation and PoE model can feed 54V output for PoE feeding with 160W budget. The inrush current on initial power up can be limited lower than 10 x nominal current

EN50155, EN45545-2; EN61373 compliance; Rugged design with high ESD protection

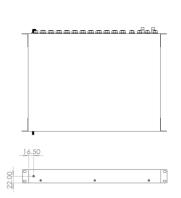
The switch is designed to meet with critical network environment with IP41 aluminum enclosure and M12 connectors for water proof. The switch passed serious tests under extensive Industrial EMI and Safety standards. With EN45545-2 Fire & Smoke and EN50155 verification, it is best switch for railway on-board/track side, vehicle, and mining applications. For more usage flexibilities, the switch supports wide operating temperature from -40°C to 70°C (85°C operation for 10min), which is compliant with the EN50155 Operating Temperature Range Requirement Class OT4.

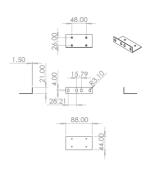


DIMENSIONS (unit=mm)









SPECIFICATIONS

Hardware Specification						
Standards	IEEE 802.3 10Base-T Ethernet					
	IEEE 802.3u 100Base-TX					
	IEEE802.3ab 1000Base-T					
	IEEE802.3an 10Gbase-T					
	IEEE802.3x Flow Control and Back Pressure					
	IEEE802.3ad Port trunk with LACP					
	IEEE802.1d Spanning Tree					
	IEEE802.1w Rapid Spanning Tree					
	IEEE802.1s Multiple Spanning Tree					
	IEEE 802.1AB Link Layer Discovery Protocol					
	(LLDP)					
	IEEE 802.1X User Authentication (Radius)					
	IEEE802.1p Class of Service					
	IEEE802.1Q VLAN Tag					
	IEEE802.3at/af Power over Ethernet					
Switch Architecture	Back-plane (Switching Fabric): 128Gbps					
Transfer Rate	14,880pps for Ethernet port					
	148,800pps for Fast Ethernet port					
	1,488,000pps for Gigabit Ethernet port					
Mac Address	16K MAC address table					
Jumbo frame	10KB					
Connectors	10/100/1000T: 24 ports M12 8-pole X-coded					
	with Auto MDI/MDI-X function					
	1G/2.5G/5G/10G Copper: 2 x ports M12 8-pole					
	X-coded with Auto MDI/MDI-X function					
	1G/10G FX: 2x ports Q-ODC OM3 with multi-					
	mode/single-mode Fiber					
	Power Input connector: 1 x M12 4-pole Male S-					

	coded			
	Reset/Console/USB: 1 x M12 8-pole Female A-			
	coded			
	DIDO: 1 x M12 5-pole Female A-coded			
Network Cable	10Base-T: 4-pair STP Cat3 cable			
	100Base-TX: 4-pair STP Cat3/5 cable			
	1000Base-T: 4-pair STP Cat5/5e cable;			
	2.5G Copper: 4-pair STP Cat5e cable			
	10G Copper: 4-pair STP Cat6/6A cable			
	1G/10G fiber:			
	Multi-mode: 0 to 300 m, 850 nm (OM3 50/125			
	μm); Single-mode: 0 to 2 km, 1310 nm (9/125			
	μm)			
LED	Per unit: Power 1 (Green), Power 2 (Green),			
	FAULT (Red)			
	10/100/1000T Ethernet port: Link/Activity			
	(Green), Speed (Green);			
	R.M. indicator (Green)			
	PoE: Link/Act (Green) (PoE model)			
	1G/2.5G/5G/10G Copper port: Speed			
	(1G/2.5G/5G: Yellow; 10G: Orange)			
DI/DO	2 Digital Input (DI):			
	Level 0: -30~2V / Level 1: 10~30V			
	Max. input current:8mA			
	2 Digital Output (DO): Open collector to 80			
	VDC, 50mA			
Operating	5% ~ 95% (Non-condensing)			
Humidity	1000 7000 / 1005 15005 (0500			
Operating	-40°C~70°C / -40°F~158°F (85°C operation for			
Temperature	10min.) -40°C~85°C / -40°F~185°F			
Storage	-40 C~00 C / -40 F~100 F			



Temperature					
Power Supply	16.8~137.5VDC				
PoE Budget (PoE	160W				
model)	Higher PoE budget can be applied upon				
	request. **				
PoE pin	M12 port #1~#8 (-8 model); port #1~#8 &				
assignment (PoE	#17~#24 (-16 model); support IEEE 802.3at/af				
model)	End-point, Alternative A mode				
Power	Max. 54.3W exclude PoE load				
Consumption					
Dimensions	IP41 Aluminum alloy case (rack mount):				
	440mm(W)x88mm(H)x357.2mm(D)				
Weight	5 kgs				
Installation	2U Rack mount design				
EMI & EMS	FCC,				
	EN 55032:2015,				
	EN 55024:2010,				
	EN IEC 61000-6-2,				
	EN IEC 61000-6-4,				
	IEC 61000-4-2 (ESD),				
	IEC 61000-4-3 (RS),				
	IEC 61000-4-4 (EFT),				
	IEC 61000-4-5 (Surge),				
	IEC 61000-4-6 (CS),				

	IEC 61000-4-8 (Magnetic field)			
	BS EN61000-4-2,			
	BS EN61000-4-3,			
	BS EN61000-4-4,			
	BS EN61000-4-5,			
	BS EN61000-4-6,			
	BS EN61000-4-8,			
	BS EN55032, BS EN55024			
Stability Testing	EN61373 (Shock and Vibration)			
MTBF	TBC (standards: IEC 62380)			
Verifications &	EN50155:2017,			
report	EN50121-3-2:2016,			
	EN50121-4:2016,			
	EN45545-1, EN 45545-2 Fire & Smoke			
	verification			
Warranty	5 years			
Bypass**	One pair copper bypass module on 10G copper			
	ports to pass to next switch in case of power			
0 - [1 0	failure			
Software Specification				
Lantech OS3	Daniel and Coffeens Datashaut			
Platform	Download Software Datasheet			
	*Future release			

**Optional

ORDERING INFORMATION

All model packages include M12 caps. All standard models are non-coating, optional coating models are available with -C model name. Optional bypass models are available with -BT model names

TPGS-L6424XFTR-8-QMM-41-WVI......P/N: 8361-010

24 10/100/1000T w/8 PoE at/af up to 30W + 2 1G/10G Copper M12 X-coded + 2 10G Multimode Fiber Q-ODC OM3 300M; EN50155 OS3 Managed Ethernet Switch; 16.8V~137.5V dual input; IP41 rack mount design; -40°C to 70°C; w/ PoE galvanic isolation

TPGS-L6424XFTR-8-QMM-41-WVI-BT......P/N: 8361-0101

24 10/100/1000T w/8 PoE at/af up to 30W + 2 1G/10G Copper M12 X-coded + 2 10G Multimode Fiber Q-ODC OM3 300M; EN50155 OS3 Managed Ethernet Switch; 16.8V~137.5V dual input; IP41 rack mount design; -40°C to 70°C; w/ PoE galvanic isolation; one pair copper bypass

TPGS-L6424XFTR-8-QSM-41-WVI......P/N: 8361-0102

24 10/100/1000T w/8 PoE at/af up to 30W + 4 10G M12 X-coded + 2 10G Single mode Fiber Q-ODC 2KM; EN50155 OS3 Managed Ethernet Switch ; 16.8V-137.5V dual input ; IP41 rack mount design ; -40°C to 70°C ; w/ PoE galvanic isolation

TPGS-L6424XFTR-8-QSM-41-WVI-BT......P/N: 8361-0103

24 10/100/1000T w/8 PoE at/af up to 30W + 2 10G M12 X-coded + 2 10G Single mode Fiber Q-ODC 2KM; EN50155 OS3 Managed Ethernet Switch; 16.8V~137.5V dual input; IP41 rack mount design; -40°C to 70°C; w/ PoE galvanic isolation; one pair copper bypass

TPGS-L6424XFTR-16-QMM-41-WVI......P/N: 8361-0104

24 10/100/1000T w/16 PoE at/af up to 30W + 2 1G/10G Copper M12 X-coded + 2 10G Multimode Fiber Q-ODC OM3 300M; EN50155 OS3 Managed Ethernet Switch; 16.8V~137.5V dual input; IP41 rack mount design; -40°C to 70°C; w/ PoE galvanic isolation

TPGS-L6424XFTR-16-QMM-41-WVI-BT......P/N: 8361-0105

24 10/100/1000T w/16 PoE at/af up to 30W + 2 1G/10G Copper M12 X-coded + 2 10G Multimode Fiber Q-ODC OM3 300M; EN50155 OS3 Managed Ethernet Switch; 16.8V~137.5V dual input; IP41 rack mount design; -40°C to 70°C; w/ PoE galvanic isolation; one pair copper bypass

TPGS-L6424XFTR-16-QSM-41-WVI......P/N: 8361-0106

24 10/100/1000T w/16 PoE at/af up to 30W + 2 10G M12 X-coded + 2 10G Single mode Fiber Q-ODC 2KM; EN50155 OS3 $Managed\ Ethernet\ Switch\ ;\ 16.8V\sim137.5V\ dual\ input\ ;\ IP41\ rack\ mount\ design\ ;\ -40^{\circ}C\ to\ 70^{\circ}C\ ;\ w/\ PoE\ galvanic\ isolation$

TPGS-L6424XFTR-16-QSM-41-WVI-BT......P/N: 8361-0107

24 10/100/1000T w/16 PoE at/af up to 30W + 2 10G M12 X-coded + 2 10G Single mode Fiber Q-ODC 2KM; EN50155 OS3 Managed Ethernet Switch; 16.8V~137.5V dual input; IP41 rack mount design; -40°C to 70°C; w/ PoE galvanic isolation; one pair copper bypass

TGS-L6424XFTR-QMM-41-WVI......P/N: 8361-0108

24 10/100/1000T + 2 1G/10G Copper M12 X-coded + 2 10G Multimode Fiber Q-ODC OM3 300M; EN50155 OS3 Managed Ethernet Switch; 16.8V~137.5V dual input; IP41 rack mount design; -40°C to 70°C; w/ galvanic isolation

TGS-L6424XFTR-QMM-41-WVI-BT......P/N: 8361-01081

24 10/100/1000T + 2 1G/10G Copper M12 X-coded + 2 10G Multimode Fiber Q-ODC OM3 300M; EN50155 OS3 Managed $Ethernet\ Switch\ ;\ 16.8V\sim 137.5V\ dual\ input\ ;\ IP41\ rack\ mount\ design\ ;\ -40°C\ to\ 70°C\ ;\ w/\ galvanic\ isolation\ ;\ one\ pair\ copper\ to\ p$

TGS-L6424XFTR-QSM-41-WVI......P/N: 8361-0109

24 10/100/1000T + 4 10G M12 X-coded + 2 10G Single mode Fiber Q-ODC 2KM; EN50155 OS3 Managed Ethernet Switch;



16.8V~137.5V dual input ; IP41 rack mount design ; -40°C to 70°C ; w/ galvanic isolation

TGS-L6424XFTR-QSM-41-WVI-BT......P/N: 8361-01091

 $24\ 10/100/1000T + 2\ 10G\ M12\ X-coded + 2\ 10G\ Single\ mode\ Fiber\ Q-ODC\ 2KM;\ EN50155\ OS3\ Managed\ Ethernet\ Switch\ ; \\ 16.8V-137.5V\ dual\ input\ ;\ IP41\ rack\ mount\ design\ ;\ -40^{\circ}C\ to\ 70^{\circ}C\ ;\ w/\ galvanic\ isolation\ ;\ one\ pair\ copper\ bypass$

OPTIONAL ACCESSORIES

Software package

Please refer to the software datasheet

M12 Connector & Cable

^~			٠.	
Co	nn	ec	το	r

■ ECONM12-08A(M)-180 8 pin M12 (Male) A-coded 180 degree crimp type connector for reset/console/USB

■ ECONM12-05A(M)-C-180 5 pin M12 (Male) A-coded 180 degree crimp type connector for DI/DO

■ ECONM12-08X(M)-SPEEDCON 8 pin M12 (Male) X-coded 180 degree crimp type connector for data, Ethernet CAT6A (10G), shielded, SPEEDCON

Cable

■ ECONM12-SCODE(F)70CM 4 pin M12 (Female) S-coded cable for power supply, 70cm

CABLE

■ ECONM12-08M2-CONSOLE 8 pin M12 (Male) A-coded 180 degree to RS232 cable for console, 150cm
■ ECABM12X83MSTP 8 pin M12 (Male) X-coded 180 degree RJ45 STP cable for data, shielded, 300cm

■ ECABMO02-QOP2-3.0-MM-OM3

Q-ODC 2 plug/LC multi-mode fiber, MM-OM3, 300cm

Q-ODC 2 plug/LC single-mode fiber, SM-OS2, 300cm

Others

■ M12 to USB interface adapter 8 pin M12 (Male) A-coded 180 degree M12 to USB 2.0 interface adapter, 8cm

■ USB 2.0 Ethernet Adapter USB 2.0 to RJ45 Ethernet Adapter

■ ECONM12-08(M) TO 8 pin M12 (Male) A-coded 180 degree M12 to USB2.0 to DB9 (Female) cable, 150cm

DB9+USB2.0-1.5M CABLE

Lantech Communications Global Inc.

www.lantechcom.tw info@lantechcom.tw

© 2023 Copyright Lantech Communications Global Inc. all rights reserved.

The revise authority rights of product specifications belong to Lantech Communications Global Inc.
In a continuing effort to improve and advance technology, product specifications are subject to change without notice.